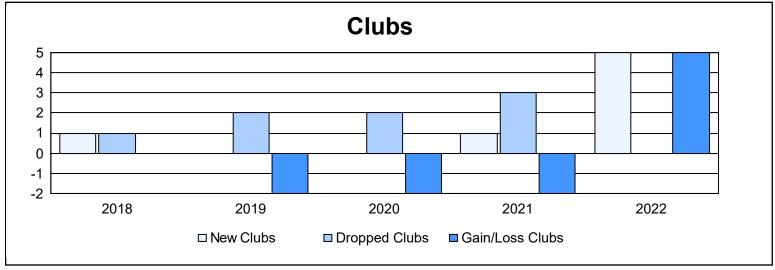
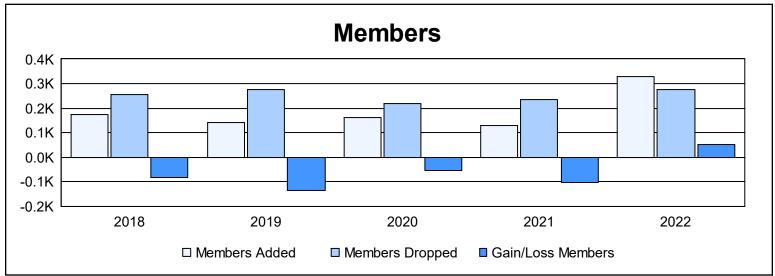
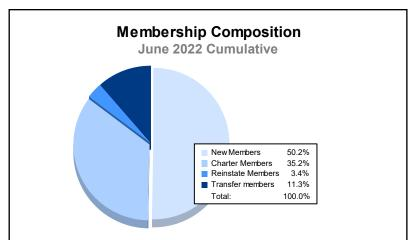
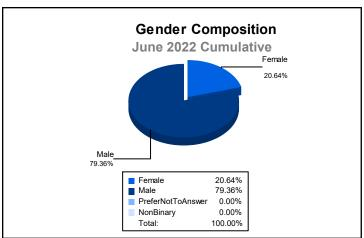
District 103 N As of June 2022 Cumulative

Year	New Clubs	Dropped Clubs	Gain/ Loss Clubs	New Members	Charter Members	Reinstate Members	Transfer Members	Total Member Added	Total Members Dropped	Gain/ Loss Members
2017-2018	1	1	0	121	21	6	25	173	255	-82
2018-2019	0	2	-2	119	0	6	17	142	277	-135
2019-2020	0	2	-2	122	0	10	30	162	217	-55
2020-2021	1	3	-2	81	21	16	13	131	236	-105
2021-2022	5	0	5	164	115	11	37	327	276	51
Average	1	2	0	121	31	10	24	187	252	-65









MBR0065 Page 2 of 2 9/12/2022 2:35:12PM